Vom selben Team, das auch Kloster Dance 2023 produziert hat!

Liebe Tänzer/innen!

Wir laden Euch recht herzlich ein zu unserem Tanzabend

Kloster Dance 2024

am **13. April 2024** um 19 Uhr im evgl. Gemeindehaus Moers-Meerbeck, Bismarckstr. 35b, 47443 Moers

Euer Einsatz: 18 Euro (incl. Buffet)

≈≈≈

Programm

White Cockade Chequered Court The Falkirk Lass

Inchmickery Pinewoods Reel Gypsy Dreams

Toast to the Mousies Spaegeles' Jig John McAlpin Pelorus Jack The Magic Powder The Gentleman

Wieder i Moers

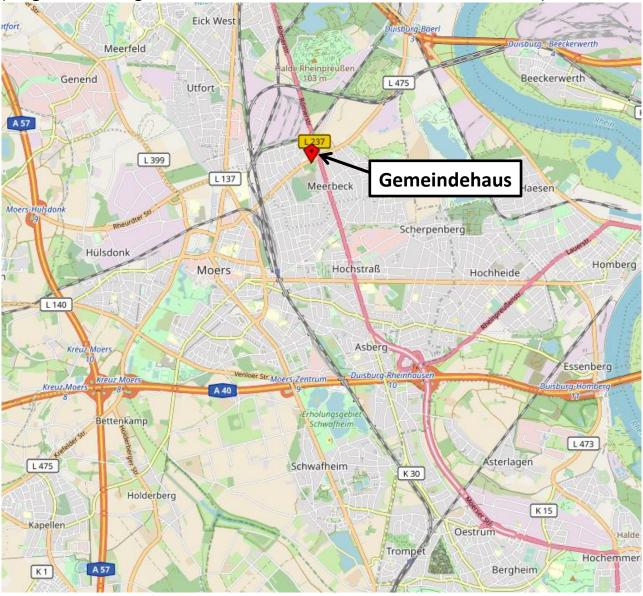
J.B. Milne Scotch Mist Nottingham Lace

Black Leather Jig Something in the Air Duke of Perth

Anmeldung: storkthomas@aol.com, Stichwort "Kloster Dance"

Das Programm und alle anderen Details findet Ihr demnächst auch auf unserer Seite <u>www.swinging-kilts.de</u>. All denen, die in unserem Email-Verteiler sind, schicken wir es sowieso zu. (Schickt eine Mail an <u>storkthomas@aol.com</u>, wenn Ihr bisher noch nicht in unserem Verteiler seid.)

Unser Tanzabend findet wie im letzten Jahr hier statt: (Wegbeschreibung und besseres Bild demnächst auf unserer Webseite.)



Happy Dancing wünschen



KlosterDance 2024

White Cockade R 8x32 Chequered Court J 8x32 The Falkirk Lass S 8x32

Inchmickery J 5x32 Pinewoods Reel R 8x32 Gypsy Dreams S 8x32

BUFFET

Toast to the Mousies R 8x32 Spaegeles' Jig J 8x40 John McAlpin S 8x32

Pelorus Jack J 8x32 The Magic Powder R 4x32 Sq. Set The Gentleman S 8x32

J.B. Milne J 8x32 Scotch Mist S 8x32 Nottingham Lace R 96 Sq. Set

Black Leather Jig R 8x32 Something in the Air S 8x32 Duke of Perth R 8x32

KlosterDance 2024

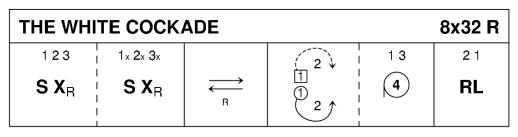
THE WHITE COCKADE (R8x32) 3C (4C set) Preston RSCDS Book 5

1-8 1s+2s+3s set and cross RH, set and cross back RH

9-16 1s lead down the middle for 4 bars and back to top, remaining in centre facing up

17-24 1s cast (slow) to 2nd place on own sides (4 bars) and circle 4H round to the left with 3s 25-32 2s+1s dance R&L 213

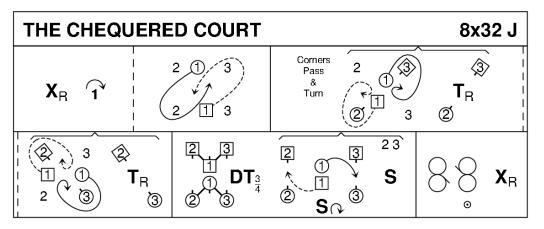
https://www.youtube.com/watch?v=zv1wxtbAIS4&t=32s



THE CHEQUERED COURT (J8x32) 3C (4C set) Duncan Brown RSCDS Book 42

- 1-8 1s cross RH, cast 1 place (2s step up), 1s dance ½ Figs of 8 (Man round 2s and Lady round 3s) and end facing 1st corners
- 9-16 1s dance pass and turn with 1st corners and 1s twirl round in centre to face 4th corners, 1s dance pass and turn with 4th corners and twirl round to BtoB facing own sides
- 17-24 1s dance 6 bars of Double Triangles and end with Petronella turn to 1L between 2s facing 2L and 1M between 3s facing 3M
- 25-32 1s dance reel of 3 across giving RSh to 4th corners (6 bars) and 1s cross RH to own sides

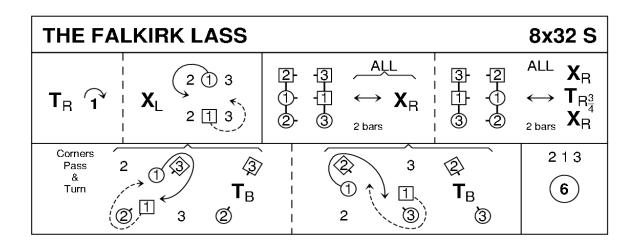
https://www.youtube.com/watch?v=FqOEZsW4MP8



THE FALKIRK LASS (S8x32) Elaine Brunken RSCDS Bk 53

- 1-8 1s turn RH, cast 1 place, cross LH and cast round 2nd corners to 1M between 2s facing down and 1L between 3s facing up
- 9-16 All advance and retire (1 step), change places with opposite person RH, advance and retire again and 2s+3s change places RH while 1s turn RH to face 1st corners
- 17-24 1s dance pass and turn with 1st crnrs, pass RSh to face 2nd crnrs, Repeat with 2nd crnrs
- 25-32 2s+1s+3s circle 6H round and back

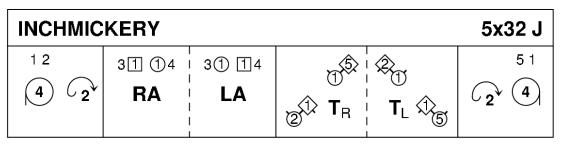
https://www.youtube.com/watch?v=gXqkyqWji3Q



INCHMICKERY (J5x32) 5C set Roy Goldring RSCDS Bk 53

- 1-8 1s+2s circle 4H round to left, 1s dance in and cast to 3rd place
- 9-16 1s dance RH across (1L with 3s and 1M with 4s), pass RSh and dance LH across with other couple. 23145
- 17-24 1L+2M (at top) also 1M+5L (at bottom) turn RH, 1s pass RSh and 1L+5M (at bottom) also 1M+2L (at top) turn LH (1s end 3rd place own side)
- 25-32 1s dance in and cast to 5th place, 5s+1s circle 4H round to right. 23451

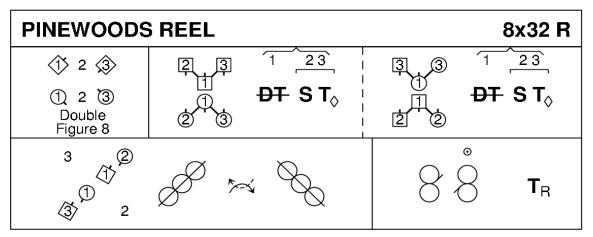
https://www.youtube.com/watch?v=o9jLK5jwwpM



PINEWOODS REEL (R8x32) John Bowie Dickson RSCDS Bk 53

- 1-8 1s and 3s dance Figs of 8 round 2s (1s cast to start), 2s step up to top place and 1s end in 2nd place BtoB ready for Double Triangles
- 9-16 1s dance Double Triangles while corners set and petronella on 1 place to right, set and petronella on 1 more place as 1s end facing 3rd corner (position)
- 17-24 1s dance ½ diagonal reel of 4 with 3rd corners, pass RSh and repeat with 4th corners (pos)
- 25-32 1L dances a reel of 3 across with 2s as 1M dances reel of 3 across with 3s both passing 1st corner LSh and 1s end turn RH to 2nd place on own side (facing out ready to cast)

https://www.youtube.com/watch?v=AuTsVylC1oA



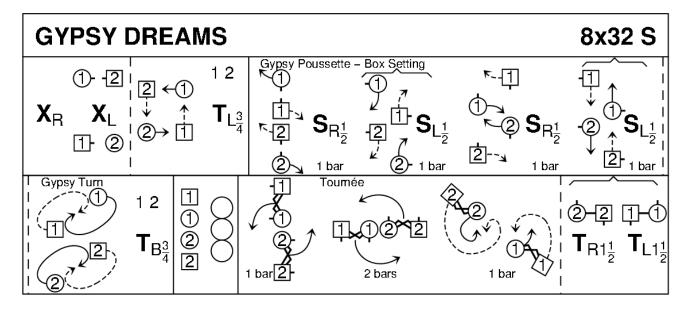
GYPSY DREAMS (S8x32) 2C (4C set) Terry Glasspool An Itch to Dance

- 1-8 1s cross RH and ½ turn 2s LH on sides, 2s+1s chase anticlockwise 1 place and ¾ turn partners LH into centre to a line of 4 across (Ladies BtoB facing partners)
- 9-16 All dance *Gypsy Poussette*:

Box setting:
9 All set to the right turning ¼ turn to right
10 All set to the left (facing away from partner) and ¼ turn to right
11 All set to the right (facing partner, Men pass BtoB) and ¼ turn to right
12 All set to the left (facing away from partner and passing BtoB) and no turn, partners now facing away from each other (but not lined up back to back)
Gypsy turn:
13-14 All cast to right and dance around partners ½ way to face partners
15-16 All ¾ turn partners 2H into a line across, Men back to back in middle
17-24 1s+2s dance reel of 4 across ending in prom hold, 2s facing down and 1s facing up (Men with partner on their right)

25-32 1s+2s wheel round anticlockwise ¼ way and dance last 7 bars of Tournée: couples ½ wheel anticlockwise and Men turn Ladies into middle, both couples turn 1½ times (2s RH, 1s LH) and dance out to places

https://www.scottish-country-dancing-dictionary.com/video/gypsy-dreams.html



TOAST TO THE MOUSIES (R8X32) Sara Gratiot RSCDS Bk 53

- 1-8 1s dance in and cast 1 place (2s step up), dance down between 3s and cast up to 2nd place
- 9-16 2s+1L also 1M+3s dance RH across and 1s pass RSh to dance LH across with other couple, 1s end back to back in the middle (1M facing up, 1L down) facing 2s/3s (2s facing down, 3s up nearer hands joined)
- 17-20 All set, 2s and 3s make arches, dance down/up to meet as 1s dance under arches. Finish 1M in 1st place, 1L in 3rd place (facing down/up) and 2s and 3s back to back in middle nearer hands joined (2s facing up, 3s down).
- 21-24 All set, 2s and 3s making arches dance to ends and cast into reel while 1s dance under arch passing LSh and finish between end couple facing 1st corner
- 25-32 2s+1L also 1M+3s LSh reels across (2s+3s make loops into the reel) to end 213. All set

Note: after 2nd time through 1s may repeat bars 1-4 to get to 4th place

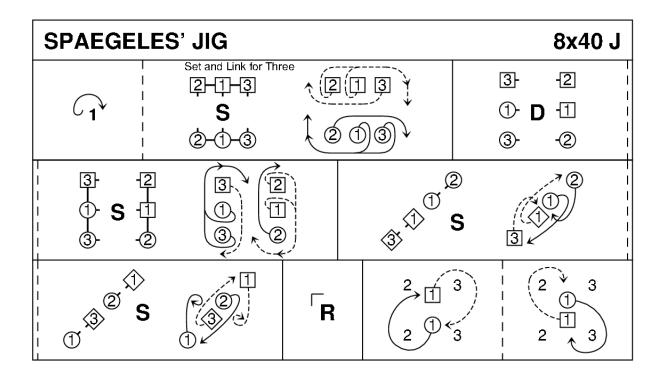
TOAST TO THE MOUSIES8x32 R $(1)^2$ 312302312302312302312312312312312312312323123232333233332333323333323332333

https://www.youtube.com/watch?v=uEeiOzzBNtc

SPAEGELES' JIG (J8x40) Carola Fischer-Tress

- 1-8 1s dance in and cast 1 place, 2s+1s+3s set and link
- 9-16 2s+1s+3s dance DoSiDo with opposite dancer (up/down), 2s+1s+3s set and link and 1s end facing 1st corners (position)
- 17-20 1s+1st corner set with 1s turning right about and cast to 3rd corners (position) as 1st corners dance in and face corner position they just left
- 21-24 1s+corners set and 1s dance in turning right about to face 2nd corner (position) as corners cast into opposite corner places
- 25-28 1s+corners set with 1s turning right about and cast to 4th corners (position) as 2nd corners dance in and face corner position they just left
- 29-32 1s+corner dancers set and 1s dance in turning right about to face own sides as corners cast into opposite corner places. 213
- 33-40 1s dance out and cast to right, dance up/down passing RSh and cast to 2nd place own sides

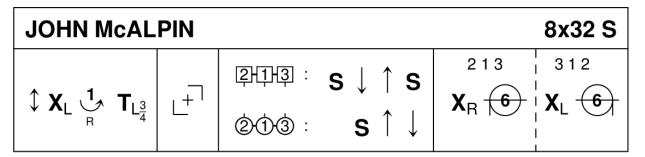
https://www.youtube.com/watch?v=H0tq097GV2w



JOHN MCALPIN (S8x32) 3C (4C set) Hugh Foss Galloway Album

- 1-8 1s advance and retire 1 step (touch RH) and cross LH, lead down RH 1 place and ¾ turn LH to face 1st corners
- 9-16 1s turn RH 1st corner and turn partner LH, turn RH 2nd corner then cross LH to 2nd place own sides
- 17-24 2L+1L+3L set, advance and retire and set while 2M+1M+3M stand for 2 bars, set, advance and retire
- 25-32 2s,1s,3s cross RH, circle 6H round to left ½ way, cross LH and circle 6H round to right ½ way

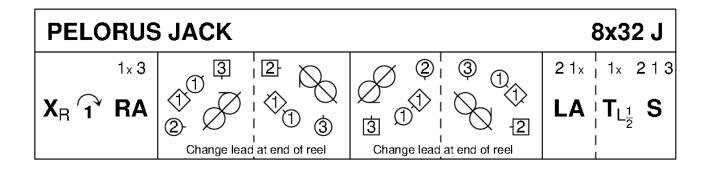
https://www.youtube.com/watch?v=A89ka9hZgSY



PELORUS JACK (J8x32) Barry Skelton RSCDS Book 41

- 1-8 1s cross RH and cast 1 place (2s step up 3-4), 1s dance RH across with 3s. 1s end with Man facing his 1st corner with his partner behind him
- 9-16 1s dance Alternating Tandem ½ reel of 3 with 1st corners to face Man's 2nd corner, 1s dance Alternating Tandem ½ reel of 3 with 2nd corners
- 17-24 1s dance Alternating Tandem ½ reels of 3 with Ladies' 1st corner (position), 1s dance Alternating Tandem ½ reel with Ladies' 2nd corner (position)
- 25-32 1M followed by partner dance into LH across with 2s, 1s retain LH and ½ turn to own sides and 2s+1s+3s set

https://www.youtube.com/watch?v=1q5U5OYBpcA



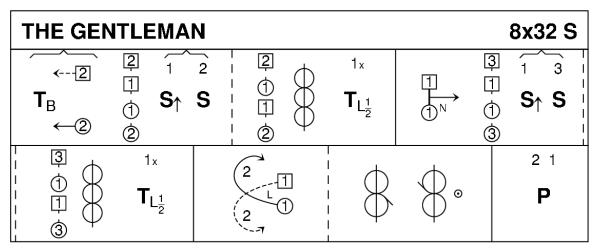
The Magic Powder R 4x32, Square Set

- 1-8 All M dance RSh round P ; all Circle8 ½ way to L (3,4,1,2)
- 9-16 All W dance LSh round P ; all Circle8 ¹/₂ way to R (1,2,3,4)
- 17-24 All set to P & join BH | slip diagonally to next place cclw (2,3,4,1) ; 1c BHJ slip across between 3c who each slip across outside them | 4c BHJ slip up between 2c who each slip down outside them (4,1,2,3)
- 25-32 2c followed by 1M+3W & 3M+1W dance through 4c arch & chase back to places | all set (4,1,2,3)

https://www.youtube.com/watch?v=WyqJBcSN24E

THE GENTLEMAN (S8x32) Roz Scott Huxley RSCDS Bk 35

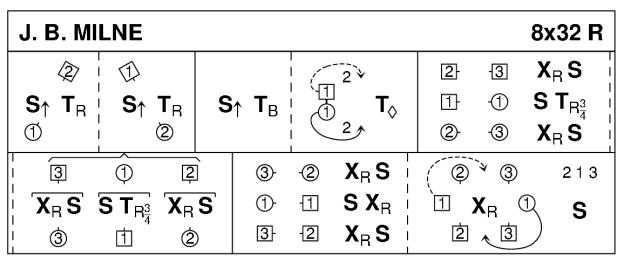
- 1-8 1s turn 2H and remain in middle facing each other as 2s step up, 1s+2s set (1s advancing and pass LSh to face opposite partner) and dance ½ reel of 4 across with 2s with 1s ending reel giving LH to face down on own side between 2s
- 9-16 1s dance down to end between 3s and face each other, 1s+3s set (1s advancing and pass LSh to face opposite partner) and ½ reel of 4 across with 3s 1s end giving LH to face up on own side between 3s
- 17-24 1s lead up to top, cross over and cast to 2nd place; ½ reels of 3 across (L with 2s and M with 3s)
- 25-32 2s+1s dance Diamond Poussette. 213



https://www.youtube.com/watch?v=wISIZapEwdQ

J. B. MILNE (R8x32) Hugh Foss Angus Fitchett Album

- 1-8 1M+2L set advancing and turn RH, 1L+2M set advancing and turn RH
- 9-16 1s set advancing to each other and turn 2H, cast to 2nd place and Petronella turn to Lady between 2s and Man between 3s
- 17-24 1s set and ¾ turn RH while 2s+3s change places RH on sides and set, 1s repeat but 2s and 3s cross RH and set
- 25-32 1s set and change places RH while 2s+3s change places RH on sides and set, 1s cast round corner to 2nd place own sides as 2s+3s cross RH and all set

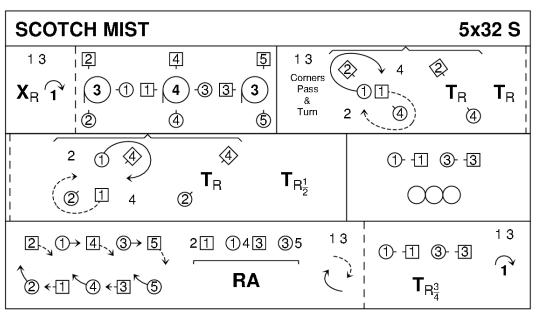


https://www.youtube.com/watch?v=wczvNE6ET0s

SCOTCH MIST (S5x32) 5C set John Drewry Summer Collection 9

- 1-4 1s and 3s cross RH and cast down 1 place, dance into centre Men facing up, Ladies down
- 5-8 1st Man with 2s, 1st Lady and 3rd Man with 4s, 3rd Lady with 5s, all circle left and 1s and 3s end facing 2nd corners
- 9-12 Dance pass and turn with 2nd corners, 1s and 3s turn partners RH to face 1st corners
- 13-16 Dance pass and turn with 1st corners, 1s and 3s turn partners RH to end in centre Ladies facing up and Men down
- 17-24 1s+3s dance reel of 4 in up/down middle, (1s end in 2nd place, 3s in 4th place opp sides)
- 25-28 1st Lady with 2s, 1st Man and 3rd Lady with 4s, 3rd Man with 5s, all dance RH across once round, 1s and 3s ending where they began the reel, in middle Man above Lady
- 29-32 1s and 3s ¾ turn partners RH and cast down on own sides to 3rd and 5th places. 24153

https://www.youtube.com/watch?v=ioOutNOquW8



NOTTINGHAM LACE (R96) Sq.Set RSCDS Bk 53

Part 1

- 1-8 All ½ Grand Chain; set to partners, ¾ turn RH to end with Ladies in centre for LH across
- 9-12 Ladies dance LA ½ way while Men dance ¼ way round cw, Ladies ½ turn nearest Man RH
- 13-16 Men dance LH across ½ way while Ladies dance ¼ way round clockwise and all ½ turn partners RH
- 17-24 All repeat bars 9-16 to original places

Part 2

- 25-32 1L and 3M change places RH, cast behind 4s and change places RH to join end of line while 1M and 3L dance similarly behind 2s, all set
- 33-40 All advance and retire, 1s+2L+4M also 3s+2M+4L circle 4H round to left to end in line across (1s and 3s in centre of line)
- 41-48 All advance and retire, circle 8H round ½ way to end in Sq.Set opposite to original places

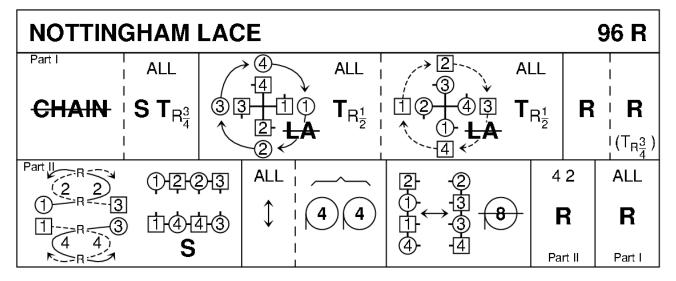
Part 3

49-72 Repeat Part 2 with 2s and 4s as dancing couples, all ending in original places

Part 4

73-96 Repeat Part 1

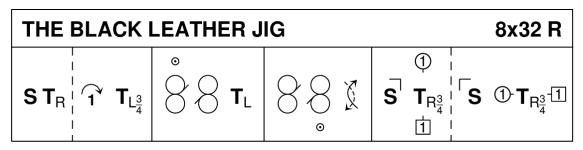
https://www.youtube.com/watch?v=9ScqH5qfLNA



THE BLACK LEATHER JIG (R8x32) Geoffrey Selling Delaware Valley Silver

- 1-8 1s set, turn RH, cast 1 place and ¾ turn LH to face 3rd corner
- 9-16 1s dance LSh reels of 3 across (M with 2s and L with 3s) and 1s turn LH to face 1st crnr
- 17-24 1s dance LSh reels of 3 across the set (L with 2s and M with 3s) and 1s pass RSh to end facing 1st corner
- 25-32 1s set to 1st corner ending 2nd place opposite side, 1s ¾ turn RH to face 2nd corner, set to 2nd corner ending between 2s/3s facing partner and ¾ turn to 2nd place own side

https://www.youtube.com/watch?v=eYnAuRwcLvc



SOMETHING IN THE AIR (S6x32) Pam Stephens RSCDS Bk 53

- 1-8 1s dance Fig of 8 round 2s (give RH crossing down, LH crossing back to place)
- 9-16 1L+2M turn 1¼ LH into diagonal line facing partners; 1s+2s dance ½ Poussette. 2 1
- 17-24 2s+1s set and link; 1s+2s circle 4H round to left. 1 2
- 25-32 1s+2s dance '*Rose Progression*':

25-26 1M+2L facing in diagonally set while 2M+1L change places RH to face out 27-28 1M+2L ½ turn 2H to face each other as 1L+2M dance into partners place 29-30 1M+2L cast into each other's place as 1L+2M ½ turn 2H to face each other 31-32 1M+2L dance into 2nd/1st place own side while 2M+1L pull back RSh cast to 1st/2nd place own side.

6x32 S SOMETHING IN THE AIR $\langle 2 \rangle$ 1-12 21 1 1 2 S $\mathbf{T}_{L1\frac{1}{4}}$ ρ 4 & \mathcal{O} LINK ۩ The Rose 2 $\langle 2 \rangle$ 2 ∢ $\mathbf{T}_{\mathsf{B}^1_2}$ $\mathbf{T}_{\mathsf{B}^1_{\overline{2}}}$ X_R S 21

https://www.youtube.com/watch?v=dgPOXEDs36A

DUKE OF PERTH (R8x32) RSCDS Book 1

- 1-8 1s turn RH, cast to 2nd place (2s step up); 1s turn LH to face 1st corners
- 9-16 1s turn 1st corner RH, partner LH, 2nd corner RH, and partner LH to face 1st corners
- 17-24 1s set to and turn 1st corner 2H; set to and turn 2nd corner
- 25-32 1s dance 6 bar LSh reel of 3 on opposite sides (1s LSh to 1st corner) and 1s cross RH to 2nd place own sides

https://www.youtube.com/watch?v=dLHAJjzarSY

DUKE OF PERTH	Pease Strae or Broun's Reel		8x32 R
$\mathbf{T}_{\mathrm{R}} \mathbf{\hat{1}} \mathbf{T}_{\mathrm{L1}\frac{1}{4}}$		$\begin{bmatrix} \mathbf{S} \ \mathbf{T}_{B} \end{bmatrix}$	$\overset{\circ}{\overset{\circ}{\overset{\circ}{\overset{\circ}{\overset{\circ}{\overset{\circ}}}}}} \mathbf{X}_{R}$